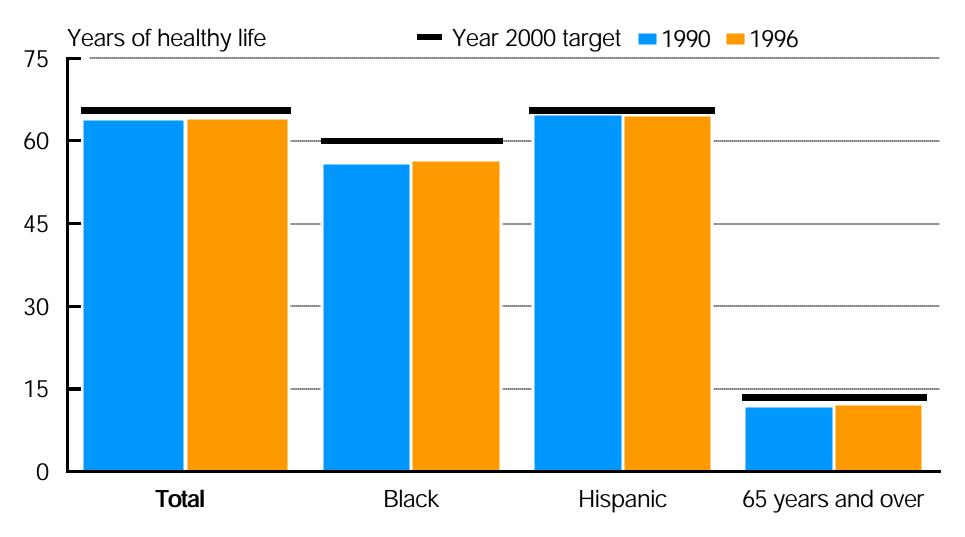
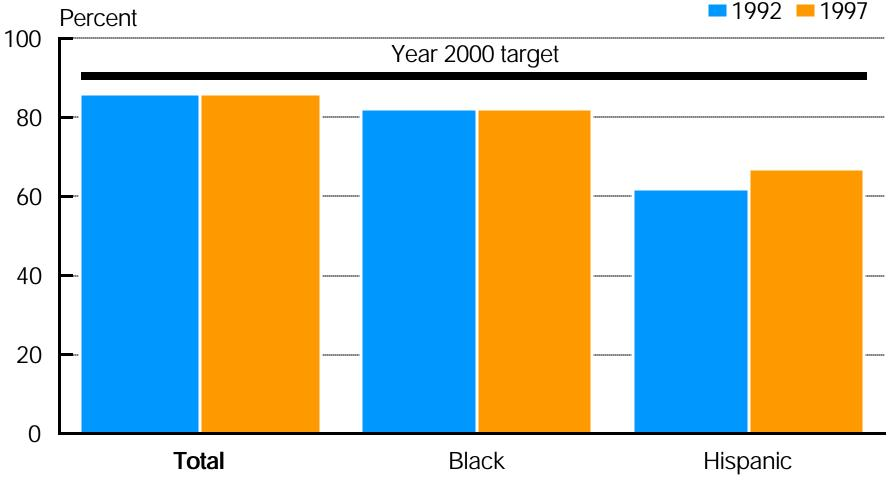
Years of Healthy Life, 1990 and 1996 [Objective 8.1]



SOURCE: CDC/NCHS, National Health Interview Survey and National Vital Statistics System

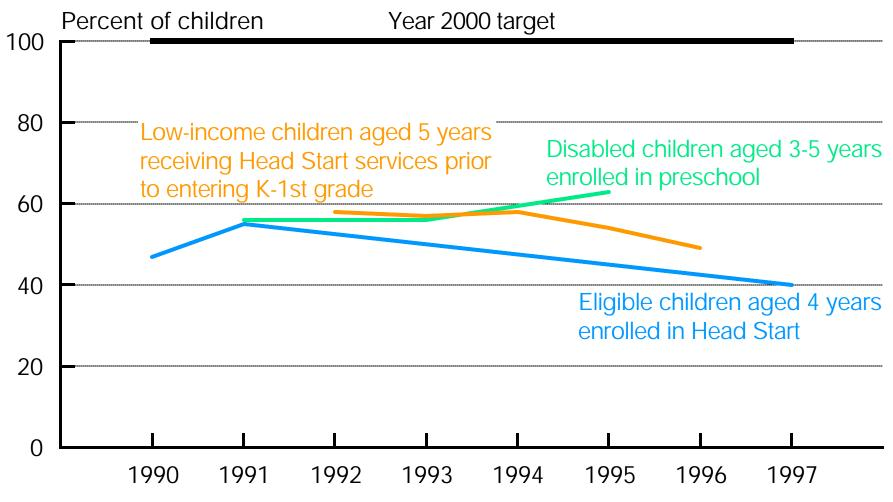
High school completion among persons 18-24 years, 1992 and 1997 [Objective 8.2]



NOTE: High school completion includes G.E.D.

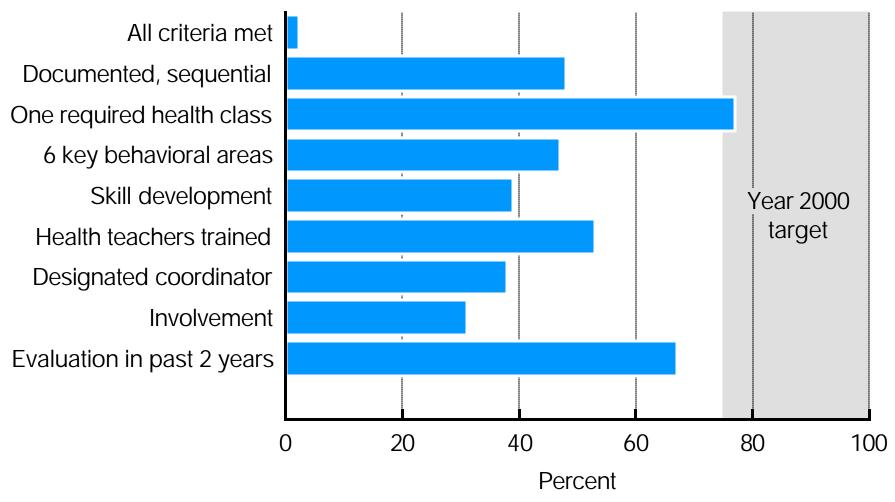
SOURCE: National Center for Education Statistics, National Education Goals Panel

Preschool child development programs, 1990-1997 [Objective 8.3]



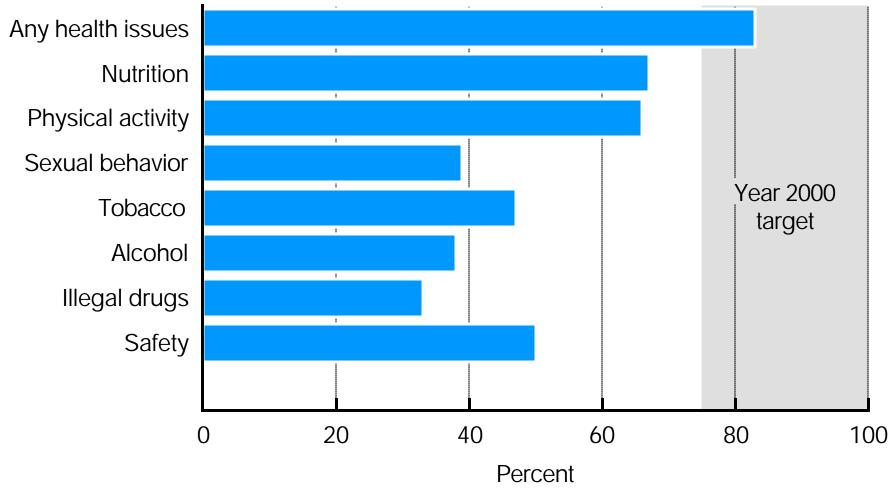
SOURCE: Head Start Bureau: Administration on Children, Youth, and Families; National Center for Education Statistics, National Education Goals Panel

Schools with comprehensive school health education, 1994 [Objective 8.4]



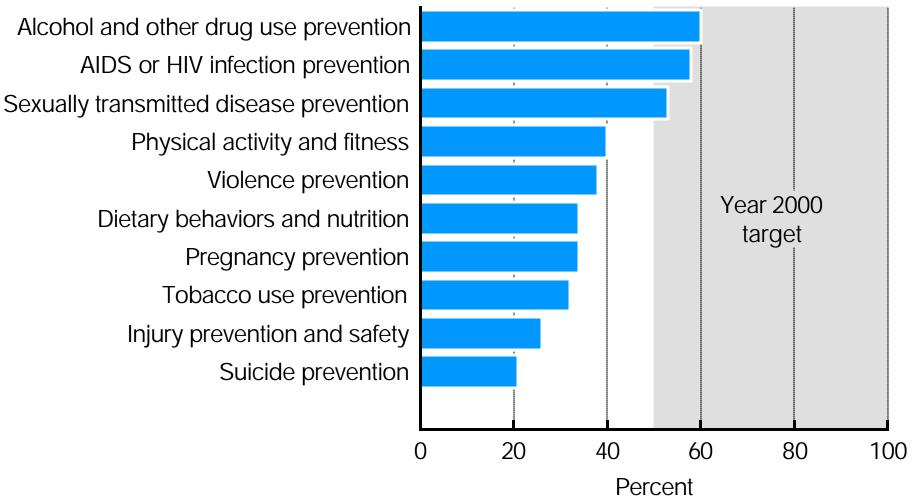
SOURCE: CDC/NCCDPHP, School Health Policies and Programs Study

Family discussion of health issues among children 10 years and older, 1994 [Objective 8.9]



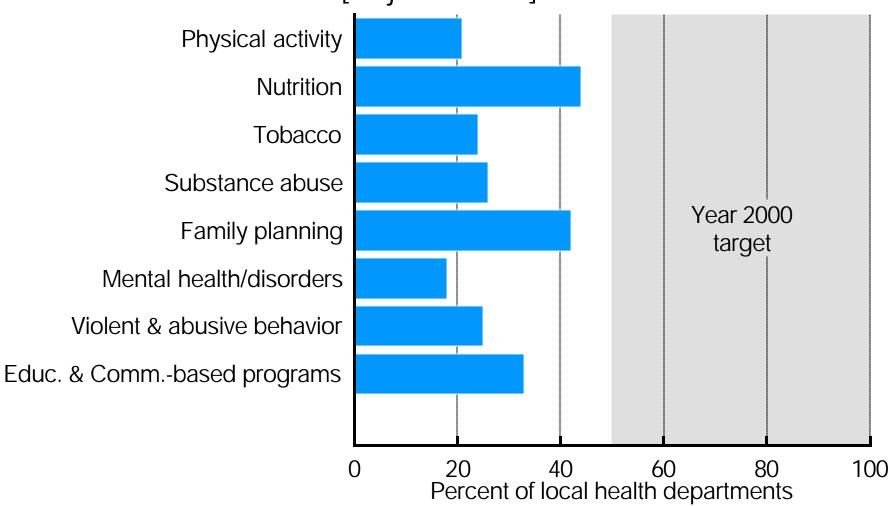
SOURCE: SOURCE: CDC/NCHS, National Health Interview Survey

College students 18-24 years who receive information on selected health topics, 1995 [Objective 8.5]



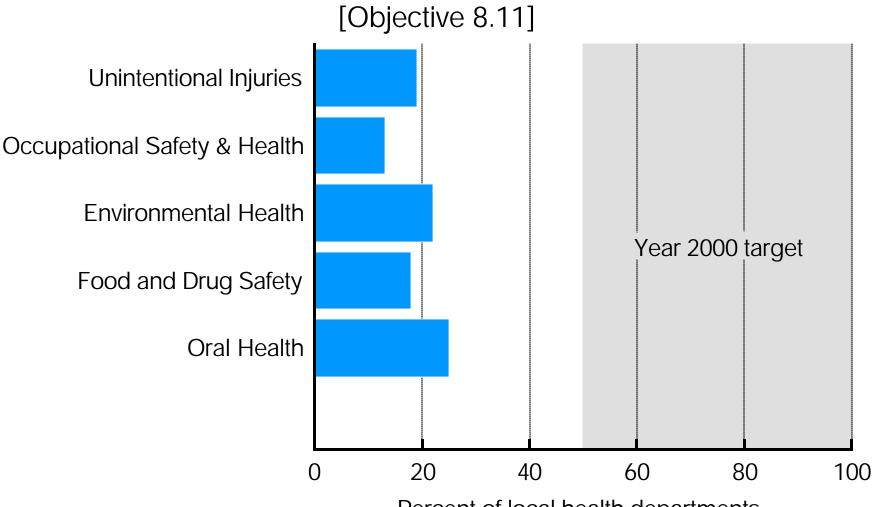
SOURCE: CDC/NCCDPHP, National College Health Risk Behavior Survey

Culturally and linguistically appropriate programs for minority groups: Health Promotion, 1998 [Objective 8.11]



NOTE: Data include only those local health departments whose jurisdiction has a racial or ethnic group that constitutes more than 10 percent its population. Only local health departments that report providing programs or interventions for the specific Healthy People program or program area listed are included.

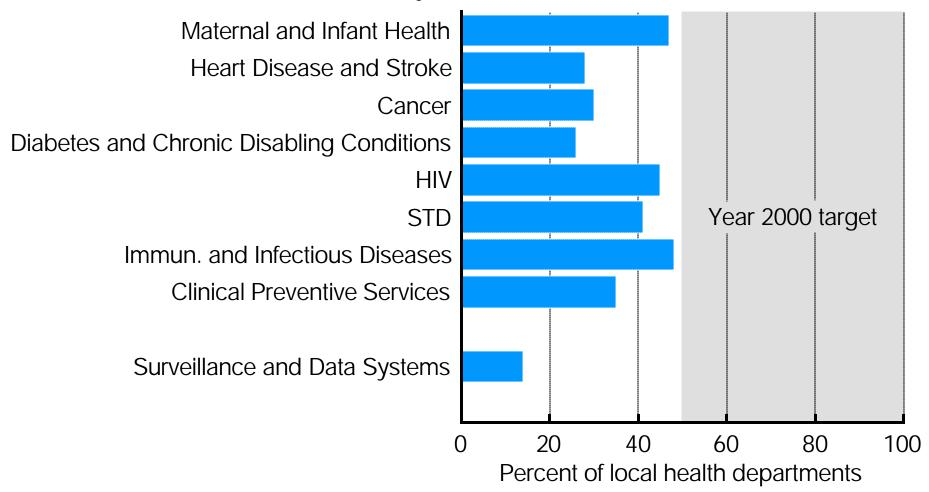
Culturally and linguistically appropriate programs for minority groups: Health Protection, 1998



Percent of local health departments n departments whose jurisdiction has a racial or ethnic group that constitutes r

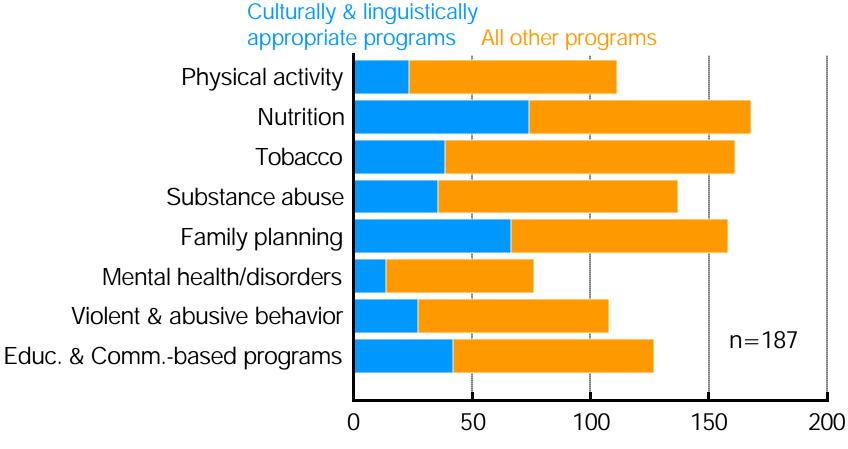
NOTE: Data include only those local health departments whose jurisdiction has a racial or ethnic group that constitutes more than 10 percent its population. Only local health departments that report providing programs or interventions for the specific Healthy People program or program area listed are included.

Culturally and linguistically appropriate programs for minority groups: Preventive Services and Surveillance, 1998 [Objective 8.11]



NOTE: Data include only those local health departments whose jurisdiction has a racial or ethnic group that constitutes more than 10 percent its population. Only local health departments that report providing programs or interventions for the specific Healthy People program or program area listed are included.

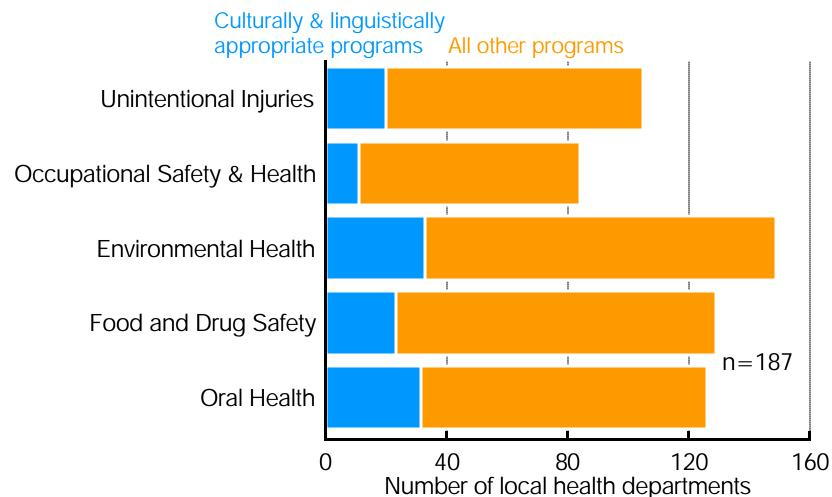
Culturally and linguistically appropriate programs for racial/ethnic minority groups: Health Promotion, 1998 [Objective 8.11]



Number of local health departments

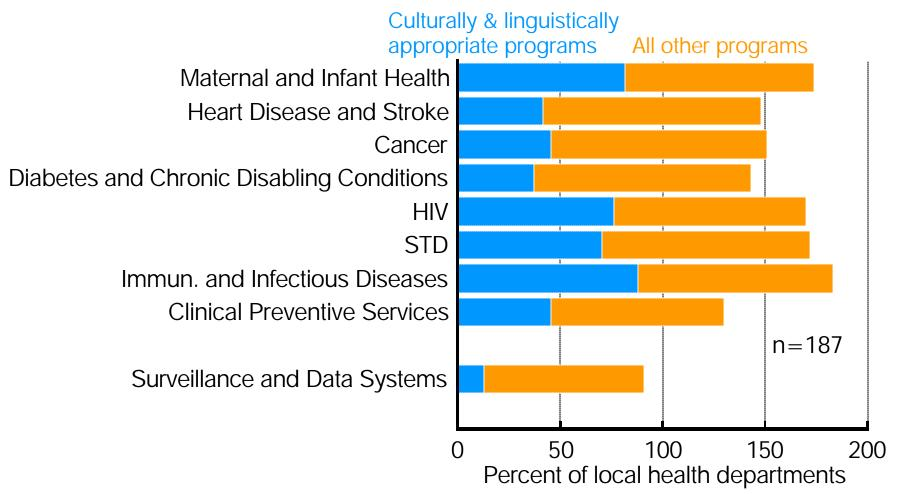
NOTE: Data include only those local health departments whose jurisdiction has a racial or ethnic group that constitutes more than 10 percent its population. Only local health departments that report providing programs or interventions for the specific Healthy People program or program area listed are included.

Culturally and linguistically appropriate programs for racial/ethnic minority groups: Health Protection, 1998 [Objective 8.11]



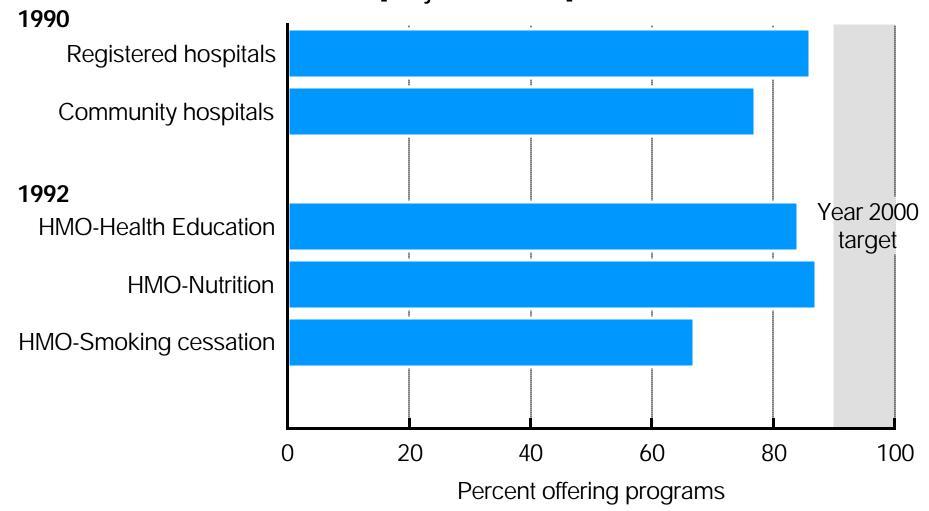
NOTE: Data include only those local health departments whose jurisdiction has a racial or ethnic group that constitutes more than 10 percent its population. Only local health departments that report providing programs or interventions for the specific Healthy People program or program area listed are included.

Culturally and linguistically appropriate programs for racial/ethnic minority groups: Preventive Services and Surveillance, 1998 [Objective 8.11]



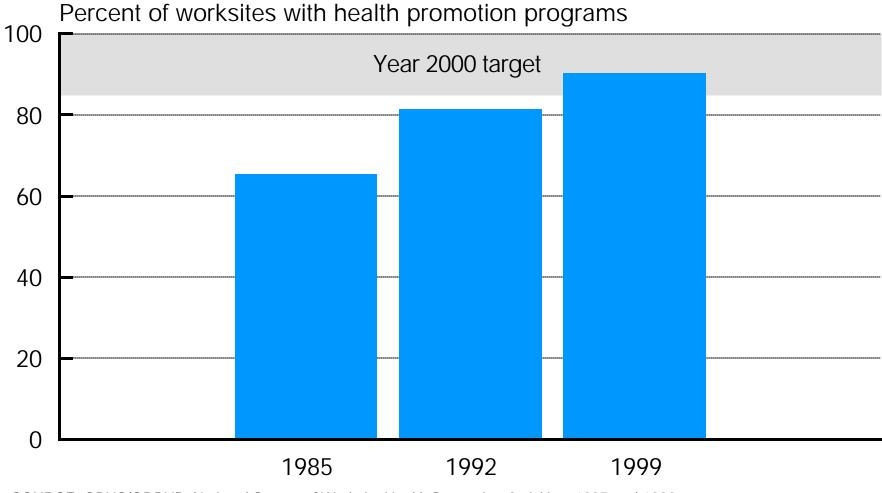
NOTE: Data include only those local health departments whose jurisdiction has a racial or ethnic group that constitutes more than 10 percent its population. Only local health departments that report providing programs or interventions for the specific Healthy People program or program area listed are included.

Hospital-based patient education and community health promotion [Objective 8.12]



SOURCES: Annual Survey of Hospitals, American Hospital Association, 1990; HMO Industry Profile, Group Health Association of America, Inc., 1992.

Worksite health promotion activities-1985, 1992, and 1999 [Objective 8.6]



SOURCE: OPHS/ODPHP, National Survey of Worksite Health Promotion Activities, 1985 and 1992 OPHS/ODPHP, National Worksite Health Promotion Survey, 1999